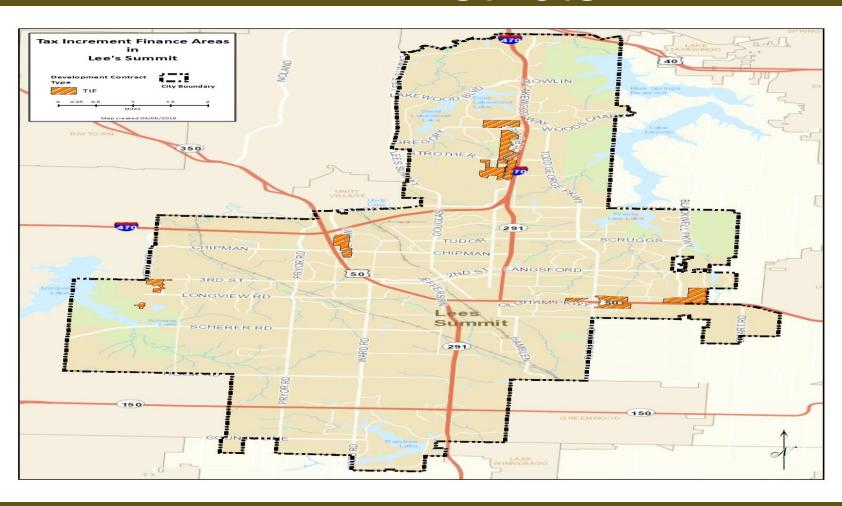
PRESENTATION

Presentation on all Active
Tax Increment Financing Districts

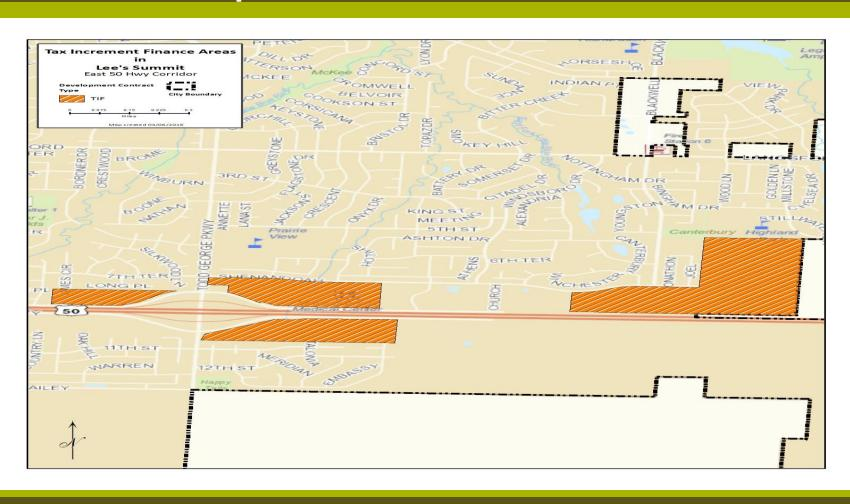
Description	Approved Amended	Total Cost (million)	Reimbursable Amount (million)	Expected End Date
East 50 Highway (Todd George /Blackwell)	12-13-2007 1st 4-4-2013 2nd 12-19-2013	\$45.26 Project 1 \$19.99 N/A Project 2	\$45.26 \$ 2.63 N/A	2030 2036
Chapel Ridge (Ralph Powell Rd Strother Interchange)	12-7-2000 1st 7-27-2006	\$108.69 194.39	\$24.6 32.3	2022
I-470 Business & Technology	7-27-2006 1st 2-3-2015 2nd 9-7-2017	\$70.87 \$66.15	\$8.07 \$4.10	2029

Description	Approved Amended	Total Cost (million)	Reimbursable Amount (million)	Expected End Date
Lee's Summit East (Summit Fair/Place)	2-24-2006 4-17-2008	\$144.43 \$160.84	\$28.86 \$31.99	2028 2036
	1 st 5-15-14	\$233.66	\$43.74	
Longview Farm	3-21-2002 10-16-2003	\$200.66 \$ 26.87 Adjusted Project 5	\$13.38 \$13.54	2025
	1 st 1-19-2012 2 nd 12-17-2015	\$ 3.65	\$3.65	2038
New Longview	12-17-2015	\$81.80	\$16.94	2038
Ritter Plaza (M-291 @ Swann Rd)	11-15-2007	\$13.32	\$3.33	2030

Description	Approved Amended	Total Cost (million)	Reimbursable Amount (million)	Expected End Date
I-470 and View High (Paragon Star)	3-10-2016	\$211.74	\$13.14	2039
Village at View High	8-24-2017	\$68.98	\$7.97	2040



EAST U.S. 50 Highway Corridor Improvement TIF Plan



EAST U.S. 50 Highway Corridor Improvement TIF Plan

- Project Area 1 (LS Medical Center) active
 - Plan, as amended, to be constructed in 3 phases
 - Phase 1 has been completed
 - Phases 2 and 3 have not commenced
- Project Area 4 (Todd George shopping center) active
 - Construction of Private and Public Improvements have been completed

Project Areas 2 and 3 not activated

East U. S. 50 Highway Corridor Improvement TIF Plan

Project Area 1 projects:

New Blackwell Road Interchange

Todd George Road Interchange

Outer Road Construction

\$17,103,134

\$18,087,042

\$10,079,057

Blackwell is under construction.

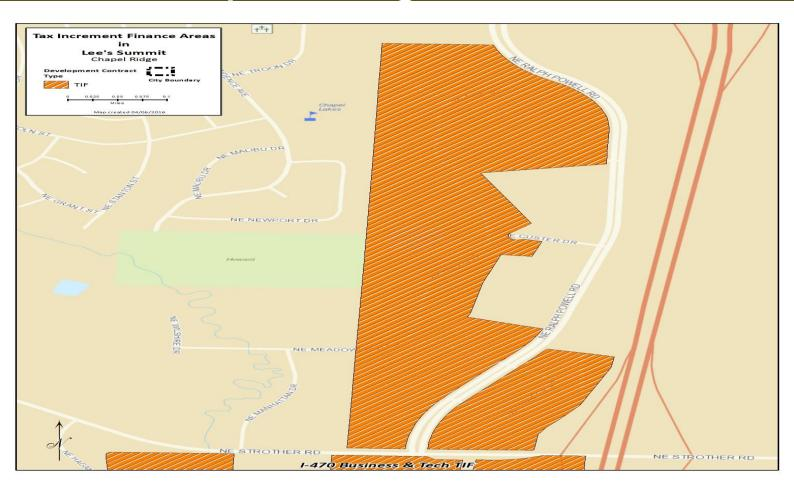
East U. S. 50 Highway Corridor Improvement TIF Plan

Project Area 1	Inception to Date (in Millions)	Fiscal Year 2017
Projected PILOTs	\$12.72	\$1,698,129
Actual PILOTs	\$ 9.20	\$ 936,807
Projected EATS	\$0	\$0
Actual EATS	\$0	\$0

East U. S. 50 Highway Corridor Improvement TIF Plan

Project Area 4	Inception to Date (In Millions)	Fiscal Year 2017
Projected PILOTs	\$0.82	\$ 222,698
Actual PILOTs	\$0.27	\$265,198
Projected EATS	\$2.31	\$624,563
Actual EATS	\$0.61	\$464,298

First Amended and Restated Chapel Ridge TIF Plan



First Amended and Restated Chapel Ridge TIF Plan

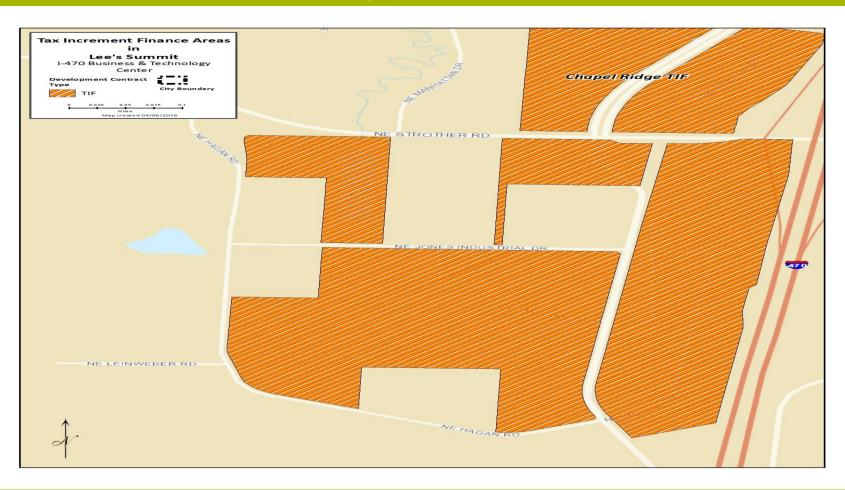
Redevelopment Area 1 Terminated

(Office and Retail, golf course and hotel) Redevelopment Area 1 completed

Redevelopment Area 2 Terminated

(Office and Retail, single family and multi-family units)
Redevelopment Area 2 still under construction

I-470 Business & Technology TIF Plan, as amended



I-470 Business & Technology TIF Plan, as amended

The I-470 TIF Plan active

(Office, Warehouse, Retail and a hotel)

Construction of Project is ongoing.

I-470 Business & Technology TIF Plan, as amended

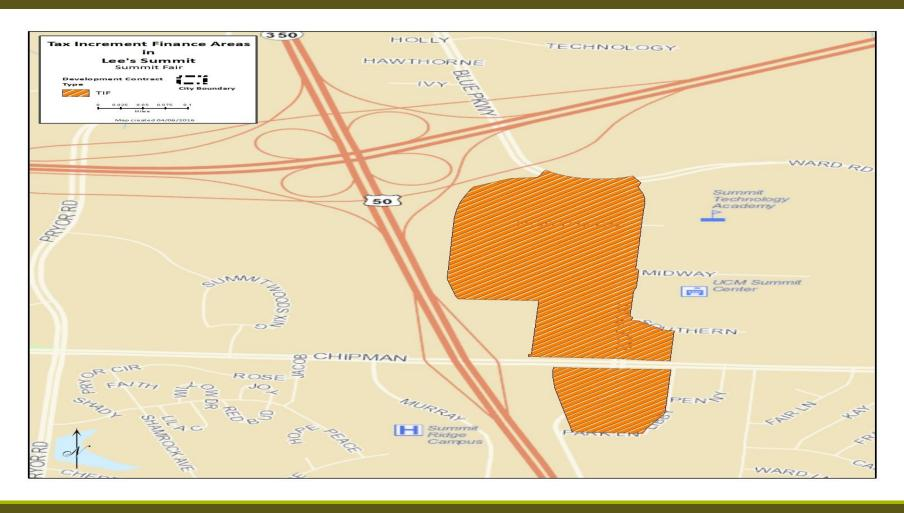
Reimbursable Projects

(Storm Water, Wetlands Mitigation, Internal Roads, and contribution to Strother Interchange)

Construction of Reimbursable Projects is ongoing.

I-470 Business & Technology TIF Plan, as amended

Original TIF	Inception to Date (In Millions)	Fiscal Year 2017
Projected PILOTs	\$ 2.83	\$500,156
Actual PILOTs	\$3.40	\$519,537
Projected EATS	\$0.85	\$285,492
Actual EATS	\$1.14	\$367,070



- Project Area 1 (shopping center) active
- Project Area 2 (shopping center) inactive
- Project Area 3 removed
- Project Area 4 removed
- Project Area 5 active

- Project Area 1 construction ongoing
- Project Area 2a and 2b inactive
- Project Area 5 construction completed
- Project Area 1, Reimbursable Projects completed
- Project Area 2, Reimbursable Projects inactive
- Project Area 5, Reimbursable Projects completed

Project Areas 1 and 5	Inception to Date (In Millions)	Fiscal Year 2017
Projected PILOTs	\$10.47	\$1,713,146
Actual PILOTs	\$9.07	\$1,392,964
Projected EATS	\$15.14	\$2,433,403
Actual EATS	\$9.08	\$1,413,207

Longview Farm First Amended and Restated TIF Plan



Longview Farm First Amended and Restated TIF Plan

- Longview Project Areas 1B, 2C, 3, and 6 active (Retail, Office)
- Balance of Project Areas can not be activated.
- Active Project Areas support restoration of historic buildings.
- Historic Restoration of Buildings is ongoing.
- Private Development is completed.

Longview Farm First Amended and Restated TIF Plan

Amended TIF Plan	Amendment to Date (in Millions)	Fiscal Year 2017
Projected PILOTs	\$ 0.46	\$234,732
Actual PILOTs	\$0.46	\$229,033
Projected EATS	\$0.18	\$93,191
Actual EATS	\$0.20	\$106,656

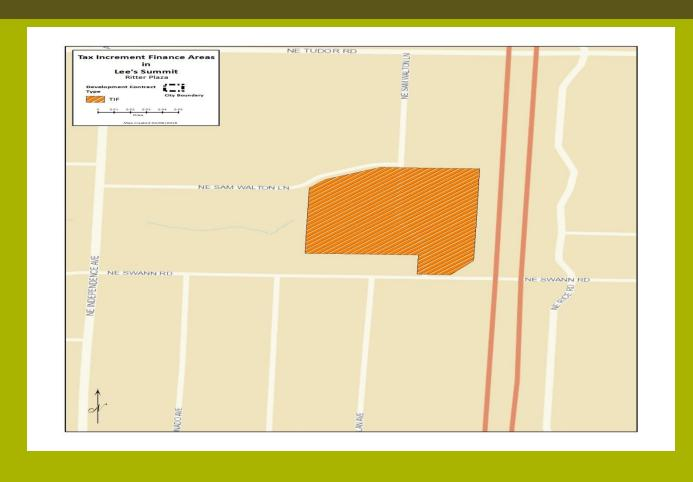
New Longview TIF Plan

- Balance of Project Areas not previously activated in Longview Farm TIF.
 - 15 projects
- Project A has been approved and construction has commenced
- Project N has been approved and construction has been completed

New Longview TIF Plan

Original TIF Plan	Inception to Date (in Millions)	Fiscal Year 2017
Projected PILOTs	\$0.00	\$0.00
Actual PILOTs	\$0.00	\$0.00
Projected EATS	\$0.00	\$0.00
Actual EATS	\$0.00	\$0.00

Ritter Plaza Amended TIF Plan



Ritter Plaza Amended TIF Plan

The Ritter Plaza TIF Plan is active

(retail and a bank)

- All private development has been completed.
- Reimbursable Projects have been completed.

(street improvements, traffic light, wetlands mitigation)

Ritter Plaza Amended TIF Plan

Original TIF	Inception to Date (in Millions)	Fiscal Year 2017
Projected PILOTs	\$1.17	\$155,545
Actual PILOTs	\$0.28	\$59,486
Projected EATS	\$1.92	\$235,982
Actual EATS	\$0.14	\$34,755

I-470 and View High (Paragon Star)

- The I-470 and View High TIF Plan is active
- Development Contract has been signed.

I-470 and View High (Paragon Star)

Original TIF	Inception to Date (in Millions)	Fiscal Year 2017
Projected PILOTs	\$1.43	\$1,432,415
Actual PILOTs	\$0.00	\$0.00
Projected EATS	\$0.00	\$0.00
Actual EATS	\$0.00	\$0.00

Village at View High

The Village at View High TIF Plan is active.