


#### LANDSCAPE BUFFER B (ENHANCED BUFFER WITH UPRIGHT JUNIPER TREES THAT WILL REACH 8'-12' IN HEIGHT AND GROW TOGETHER AS A SOLID HEDGE)






LANDSCAPE BUFFER A (BUFFER WITH LARGE SEA GREEN

JUNIPER SHRUBS IN STAGGERED ROWS TO GROW TOGETHER IN SOLID HEDGE -5'-6' IN HEIGHT)







### BUFFER TYPE A WITH SEA GREEN JUNIPER HEDGE & SHADE TREES




## BUFFER TYPE A ELEVATION-HEDGE TO GROW TO 5' - 6' HEIGHT



#### BUFFER TYPE A WITH JUNIPER HEDGE & SHADE TREES

wlk urban design, LLC



Wayne L Kirchhoff AICP 11437 Flint, Overland Park, KS 66210 913.481.8610 | wlkurbandesign@gmail.c



BUFFER TYPE B - UPRIGHT EVERGREEN HEDGE FOR EXTRA SCREENING



BUFFER TYPE B ELEVATION-UPRIGHT JUNIPERS TO 8' - 12' HEIGHT



#### BUFFER TYPE B WITH JUNIPER HEDGE & SHADE TREES

wlk urban design, LLC

Community & Town Planning | Urban Revitali Amenity & Park Design | Landscape Architectu Wayne L Kirchhoff AICP 11437 Flint, Overland Park, XS 66210 11437 Flint, Overland Park, XS 66210



# TRIMMED SEA GREEN JUNIPER HEDGE (NATURAL GROWTH – INSET) WITH LONDON PLANE TREES (EXAMPLE)



## VINYL FENCE (EXAMPLE)