Site Map of Discovery Park














Development Information

- 13 Lots + 2 tracts (39.42 ac.)
- 585 apartment units
- 80,400 square feet of commercial space (office/retail/restaurant)
- 230 hotel rooms
- May 2023- October 2026 (schedule)



2 stories Office/retail/restaurant





SE corner of building

4 story hotel 107 rooms





NE Douglas St. elevation

4 story hotel 123 rooms





NW Colbern Rd. elevation

Lot 5
1st floor retail
2nd floor apartments (20 units)





NW Colbern Rd

<u>Lot 6</u> Animal Hospital

Lot 7 Pet Spa





Looking North



Animal hospital (North elevation)



Pet spa (East elevation)

Lot 8 3 stories 1st floor retail 2nd floor apartments (23)

Lot 9 4 stories Commercial end cap Apartments (290 units) Parking garage

Lot 10 4 stories Commercial end cap Apartments (292 units) Parking garage





Looking East

Lot 9
4 stories
Commercial end cap
Apartments (290 units)
Parking garage

Lot 10 4 stories Commercial end cap Apartments (292 units) Parking garage






Lot 8
3 stories
1st floor retail
2nd floor apartments (23)

Lot 10 4 stories Commercial end cap Apartments (292 units) Parking garage





Looking SW

Apartments 4 stories 80 units





Apartments 4 stories 80 units





South elevation

- ClubhousePoolCabanasPondTrail





Amenities (looking East)

Total Green Space

(Pervious vs Impervious Surface Area)

Provided = 29%

Usable Open/Green Space Area Around Residential Buildings

(Lots 4,8,9,10,11, and 12) 🌼

Required: A minimum of 10% of the total land area

Unified Development Ordinance

Sec. 8.050. - Planned residential district open space requirements

Provided: Lots 4,8,9,10,11,12, and Tract A = 27%

Public Gathering Places for Commercial

(Lots 1,2,3,4,6,7, and 8) 🔷

Required: A minimum of 10% of the total land area

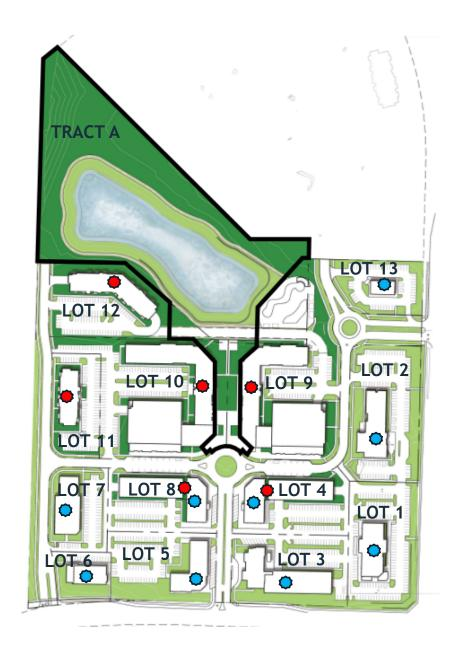
Sec. 8.130. - Public gathering places in office and commercial districts

Provided: Lots 1,2,3,4,5,6,7,8, and Tract A = 15%

Setbacks

Required: 20' between street and parking lot

Provided: 20', 32', 55'













Ground Level

- 6000 sqft restaurant 6,500 sqft retail / office

Second Level

• 12,000 sqft retail / office

Total Available: 25,000 sqft



Ground Level

• 7,000 sqft retail / office

Total Available: 13,800 sqft



Ground Level

- 6,800 sqft retail / office 1,800 sqft The Cookie Fountain

Total Available: 8,600 sqft



Available to lease



Hotels



Commercial Space

