# Heartland Market Preliminary Development Plan

PL2022-327

January 12, 2023

LS

LEE'S SUMMIT

MISSOURI

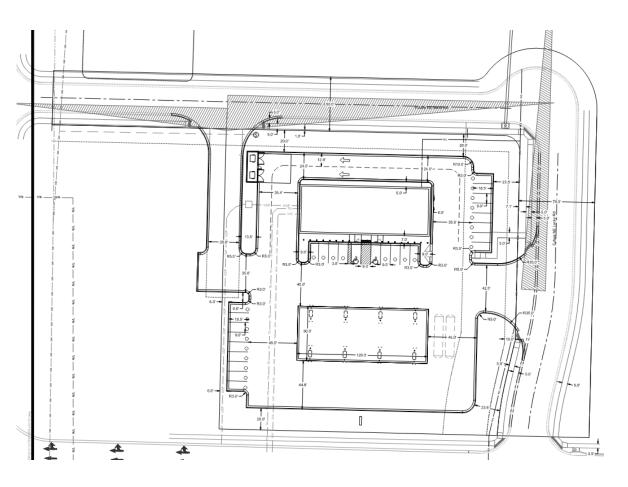


Yours Truly





Aerial/Zoning Map



#### **Property Location**

900 NE Colbern Rd.

#### Size of Property

1.70 acres

## **Building Area**

- 5,400 sq. ft.

#### **FAR**

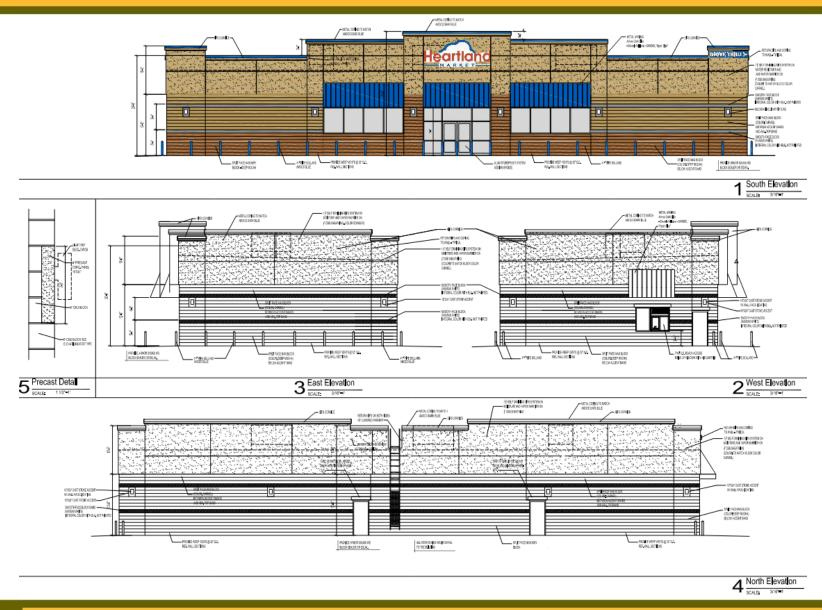
-0.073

## **Parking Spaces**

- 27 (Required)
- 27 (Proposed)




## **Project Information**



## LS

## Elevations



LS

**Staff Analysis** 

## Site Specific

- 1. Development shall be in accordance with the preliminary development plan dated November 28, 2022 and Elevations dated September 5, 2022.
- Development shall comply with the recommendation of the Transportation Impact Analysis (TIA) dated January 3, 2023, prepared by Brad Cooley, PE.



## **Conditions of Approval**