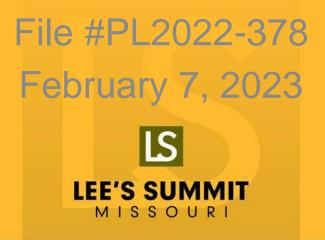
## HCA LSMC ASC Preliminary Development Plan





Yours Truly

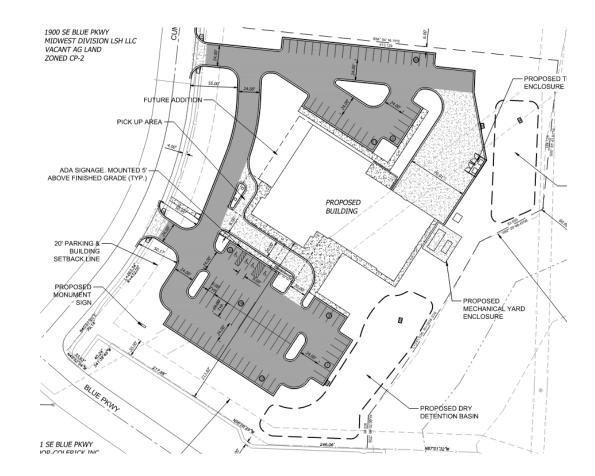


## Aerial and Zoning Map

LS

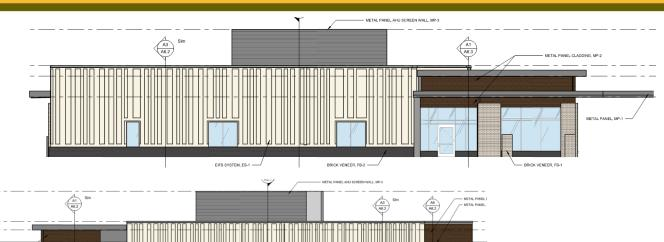
Lot Area – 3.96 acres Zoning – CP-2 Building Area – 19,750 sq. ft. FAR – 0.11 Parking – 100

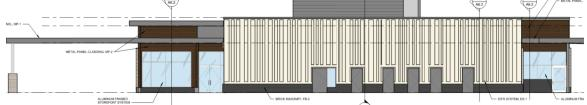
IS





EXTERIOR MATERIALS			
	EAST	WEST	SOUTH
METAL PANEL	19%	17%	29%
EIFS	51%	53%	40%
MASONRY	8%	12%	18%
STOREFRONT	17%	18%	13%
DOORS/OPENINGS	5%	N/A	N/A











- The proposed use is consistent with the Office land use designation in the Ignite Comprehensive Plan.
- The proposed project develops highly visible acreage along the US 50 Hwy corridor.
- The proposed use is compatible with existing commercial and institutional uses along the US 50 Hwy corridor and complementary to the adjacent Lee's Summit Medical Center
- The proposed building architecture is compatible with area development, including the palette of materials that includes architectural metal panels, EIFS, masonry and glass.

## Staff Analysis

- 1. Development shall be in accordance with the preliminary development plan dated November 18, 2022, and building elevations December 12, 2022.
- 2. The use of architectural metal panels shall be allowed as a conditional material as depicted on the building elevations dated December 12, 2022.

## **Conditions of Approval**