

How We Got Here





Implemented Items



Established patrol districts



NHS officers trained on new procedures



Began monthly patrols:

- property maintenance
- business licenses
- zoning



Expanded metric tracking



Researched & created database of community groups for outreach

Items in Progress



- Hiring NHS manager
- Developing new website
- Business license notification process
- Rental property discussions with police
- Technical changes to software



Upcoming Items



training of new manager



outreach & education materials



occupied vs. renter technical implementation



business license on rental property



sub-district end-of-year changes

Monthly Violation Comparison

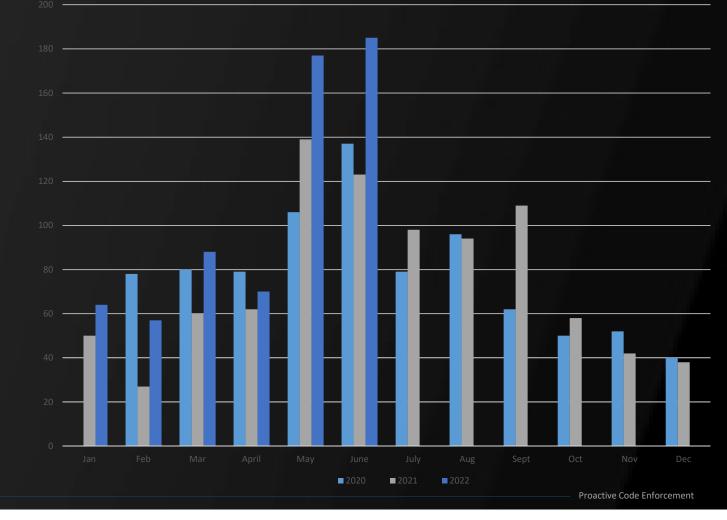
Total Violations

First Six Months vs. Previous Years

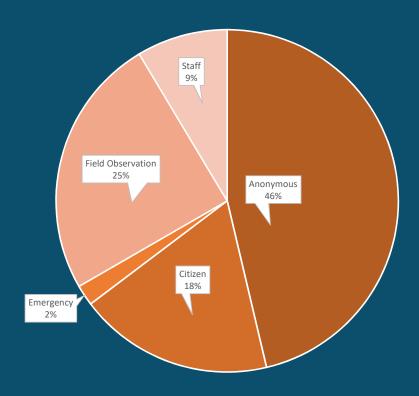
- 2020 537
- 2021 461
- 2022 641

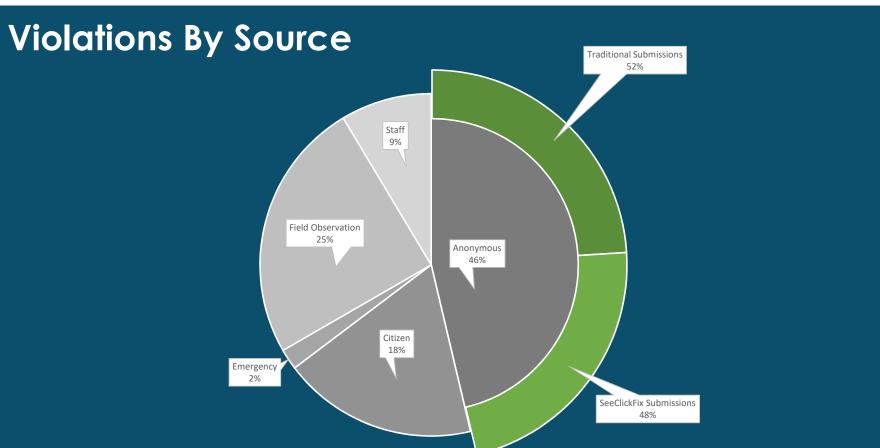
Projected Year-End

- 2020 937
- 2021 900
- 2022 1,150 to 1,300




Violations By Source





Top 10 Violations (January –June 2022)

Violation	Total Occurrences	PACE Found
Overgrown Vegetation	192	36
Garbage & Rubbish	143	41
In-Operable Vehicle	79	35
Parking on Grass	57	21
Unscreened Trash	40	11
Yard / Tree Waste	28	4
Damaged Fence	16	5
Restricted Vehicle	15	1
Damaged Pavement	14	0
Illegal Sign	9	3





Health & Safety Violations

Violation	Total Occurrences
Exterior Maintenance	6
Illegal Dumpster/Storage	8
Interior Maintenance	2
Missing House Numbers	1
Non-Permitted Work	6
Sanitary Damage	2
Stagnant Water	3
Unfit for Occupancy	2





70

Businesses without a license

26

Never licensed 44

Lapsed license (2 or less years) Projected end of year

50

New business getting licensed = \$2,500* 90

Businesses renewed

Future Outlook



