

LS Industrial

Conceptual Presentation to Lee's Summit City Council

June 7, 2022

Overview

- Proposed Developer
- Proposed Project
- Competition for Tenants
- Proposed Public Incentives
- Value Proposition for City



Proposed Developer


- LS Industrial
 - Real estate development / holding company
 - O'Dell Family
 - Liberty, Missouri
- Extensive history
 - Building and holding Class A office, industrial, and multifamily assets
 - Project lead Gary O'Dell



Proposed Project

SEC of MO-291 Hwy / Bailey

■ 50 +/- acres



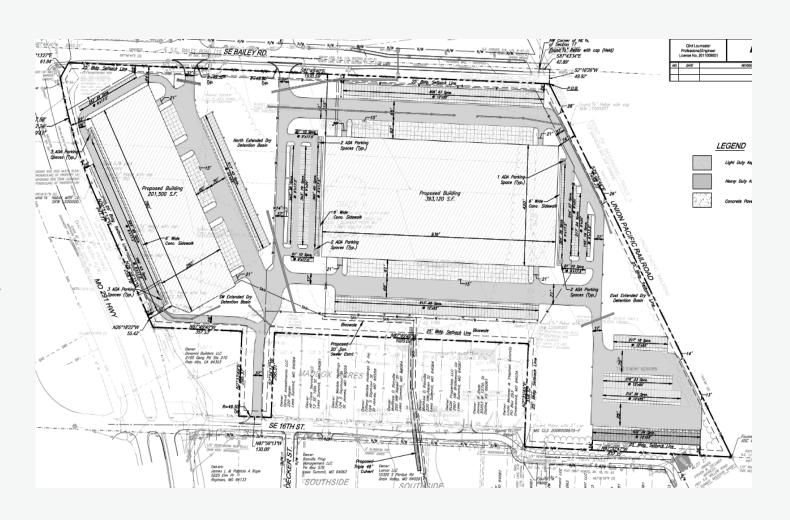


Proposed Project

■ Building 1 – 201,500 sf

■ Building 2 – 393,120 sf

Surface Lot -103 TrailerSpaces





Proposed Project

- Quality design
- Est. Timeline





Competition for Tenants

- Target businesses/users
 - Warehouse/distribution
 - Light industrial
- Extremely competitive market in Kansas City





GOVERNMENTAL ENTITY	PROJECT	SF	ABATEMENT TERM	ABATEMENT LEVEL (Converted to Est. % Abatement, where applicable)	
Kansas City (PortKC)	Three Trails Industrial Park (three buildings)	1,300,000	20 years	100% (Yrs 1-13); 50% (Yr 14); 40% (Yr 15); 30% (Yr 16); 20% (Yr 17); 10% (Yrs 18-20)	
Kansas City (PortKC)	Northland Park (HWY 210 & N. Kimball Drive)	1,500,000	20 years	90% (Yrs 1-10); 50% (Yrs 11-20)	
Grandview	Southpointe Business Park	737,000	15 years	58.5% (Yrs 1-15) INCLUDING 20% "Additional Rent" for infrastructure	
Kansas City (PortKC)	Skyport Industrial Park	762,000	22 years	90% (Yrs 1-12); 50% (Yrs 13 - 22) [plus 10-yr personal property abatement on equipment]	
Kansas City (EEZ)	Hunt Midwest Businsess Center (HMBC I - III)	623,785	25 years	100% (Yrs 1 - 25)	
Belton	Southview Commerce Center (Building I)	454,489	20 years	96% (Yrs 1-5); 93% (Yrs 6-8); 90% (Yrs 9-10); 88.5% (Yrs 11-12); 55% (Yrs. 13-20)	
Blue Springs	Faurecia	250,000	15 years	100% (Yrs 1-10); 50% (Yrs 11-15) [plus 15-yr personal property abatement on equipment]	
Liberty	Liberty Logistics Center (three buildings)	922,000	10 years	100% (Yrs 1-10)	
Liberty	Heartland Meadows Commerce Center	181,321	10 years	90% (Yrs 1-10)	
Liberty	Broadacres Industrial Park	3,300,000	20 years	90% (Yr 1); Decline from 90% to 18% (Yrs 2 - 20)	
Kansas City	Executive Park Logistics Center (2 buildings)	396,455	15 years	100% (Yrs 1 - 10); 50% (Yrs 11 - 15)	
Kansas City (Port KC)	Blue River Commerce Center	2,590,000	20 years	94% (Yrs 1-10); 50% (Yrs 11-20)	
Kansas City (Port KC)	Niagra (NWC 112th and North Congress Ave.)	630,000	16 years	~92% (Yrs 1-7); ~83% (Yrs 8-11); ~73% - 35% (Yrs 12 -16) [plus personal prop. abatement]	
Raymore	Raymore Commerce Center	564,970	20 years	~97.5% (Yrs 120)	



Proposed Public Incentives – Chapter 100

- 1. Sales tax exemption on construction materials
- 2. Property tax abatement
- Years 1 − 10
 - 75% Net tenant abatement
 - 20% Approximate amount of Public Improvements Assessment imposed to reimburse public improvements
 - 5% PILOT to taxing jurisdictions
- Years 11 20
 - 50% Net tenant abatement
 - 50% PILOT to taxing jurisdictions

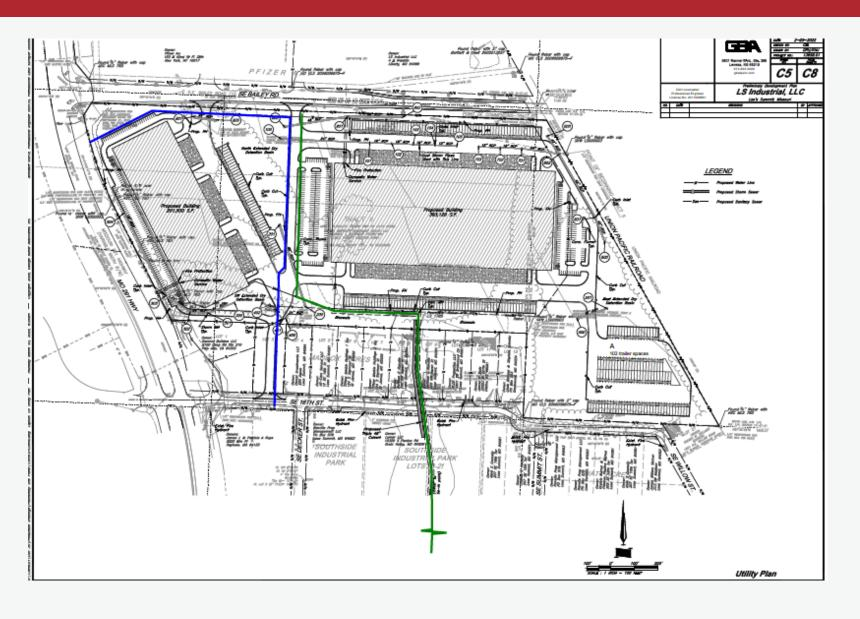


Public Improvements

\$1,200,000

Sanitary Sewer Main

Water Main





Value Proposition for City

Property Tax / Fee Generation

<u>Today</u>

Annual real property taxes: \$175 (\$30 to City)

During Ch. 100 (20 years)

- Annual real property taxes: \$28,530 \$966,000 (\$5,000 \$166,000 to City)
- Total real property taxes: \$6.6 million (\$1.13 million to City)
- Excise taxes paid to City: \$374,610

**After 20-year Ch. 100 period, \$1.16 million annually (\$200,000 to City).



Value Proposition for City

- Job Creation
- Multiplier Effect
- Sales Tax

Scenario	Industry	Additional Jobs Created	Total Economic Output Generated
	Mining, Quarrying, and Oil and Gas Extraction	61	\$30,942,048
	Utilities	66	\$33,225,027
	Construction	61	\$32,747,794
	Manufacturing	<mark>73</mark>	\$42,552,458
	Wholesale Trade	59	\$33,845,791
	Retail Trade	29	\$13,974,281
	Transportation and Warehousing	<mark>47</mark>	\$21,028,653
	Information	113	\$52,017,563
	Finance and Insurance	74	\$40,921,393
If 100 new jobs are created in:	Real Estate and Rental and Leasing	296	\$111,369,716
	Professional, Scientific, and Technical Services	58	\$28,137,328
	Management of Companies and Enterprises	59	\$29,399,135
	Administrative & Support, Waste Management, Remediation Services	30	\$12,541,127
	Educational Services	32	\$14,735,516
	Health Care and Social Assistance	43	\$13,908,705
	Arts, Entertainment, and Recreation	55	\$17,986,008
	Accommodation and Food Services	20	\$10,088,176
	Other Services (except Public Administration)	29	\$13,400,135



Polsinelli PC provides this material for informational purposes only. The material provided herein is general and is not intended to be legal advice. Nothing herein should be relied upon or used without consulting a lawyer to consider your specific circumstances, possible changes to applicable laws, rules and regulations and other legal issues. Receipt of this material does not establish an attorney-client relationship.

Polsinelli is very proud of the results we obtain for our clients, but you should know that past results do not guarantee future results; that every case is different and must be judged on its own merits; and that the choice of a lawyer is an important decision and should not be based solely upon advertisements.

© 2021 Polsinelli® is a registered trademark of Polsinelli PC. Polsinelli LLP in California. Polsinelli PC (Inc.) in Florida.

polsinelli.com

