

A Messages - Sign 1A

scale: 1/2" = 1'-0"

Blackwell Road - North Bound

B Messages - Sign 1B

scale: 1/2" = 1'-0"

Blackwell Road - South Bound





A Messages - Sign 2A

scale: 1/2" = 1'-0"

Blackwell Road - North Bound

B Messages - Sign 2B

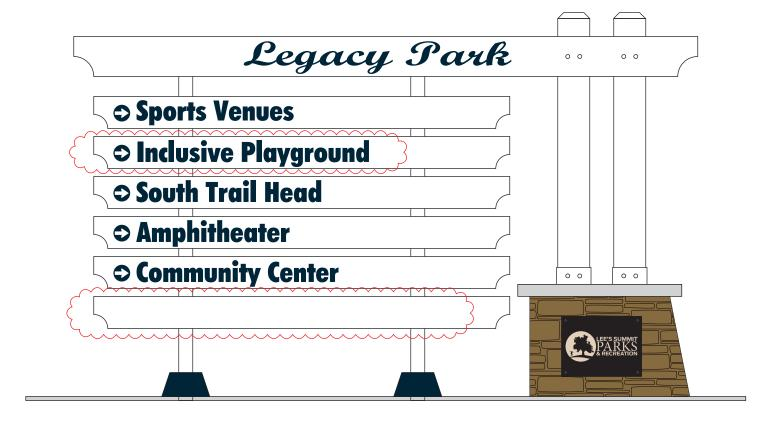
scale: 1/2" = 1'-0"

Blackwell Road - South Bound

785.842.4892 F 785.842.2947

6435

10339





A Messages - Sign 3A

scale: 1/2" = 1'-0"

Blackwell Road - North Bound

B Messages - Sign 3B

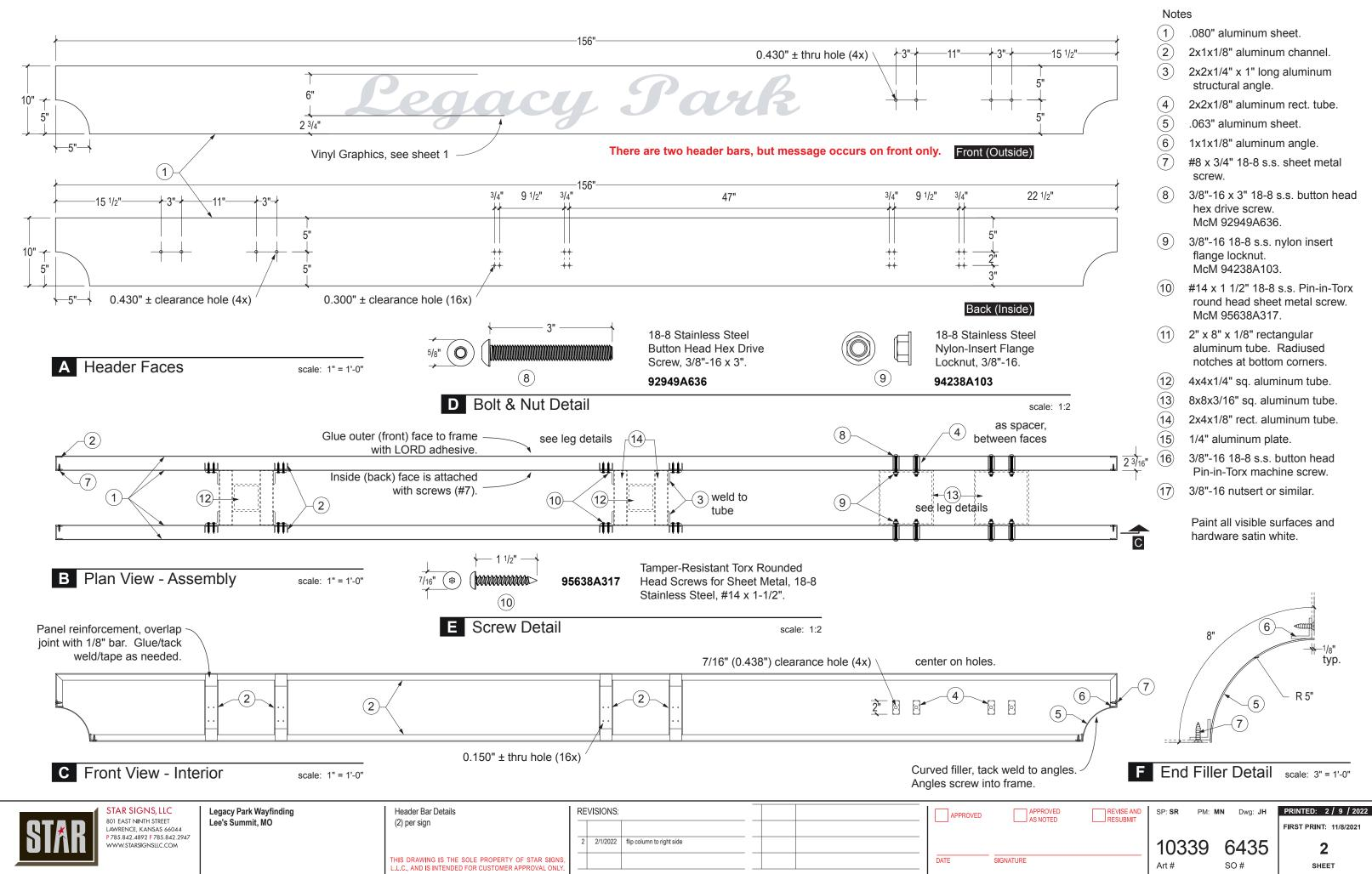
scale: 1/2" = 1'-0"

Blackwell Road - South Bound

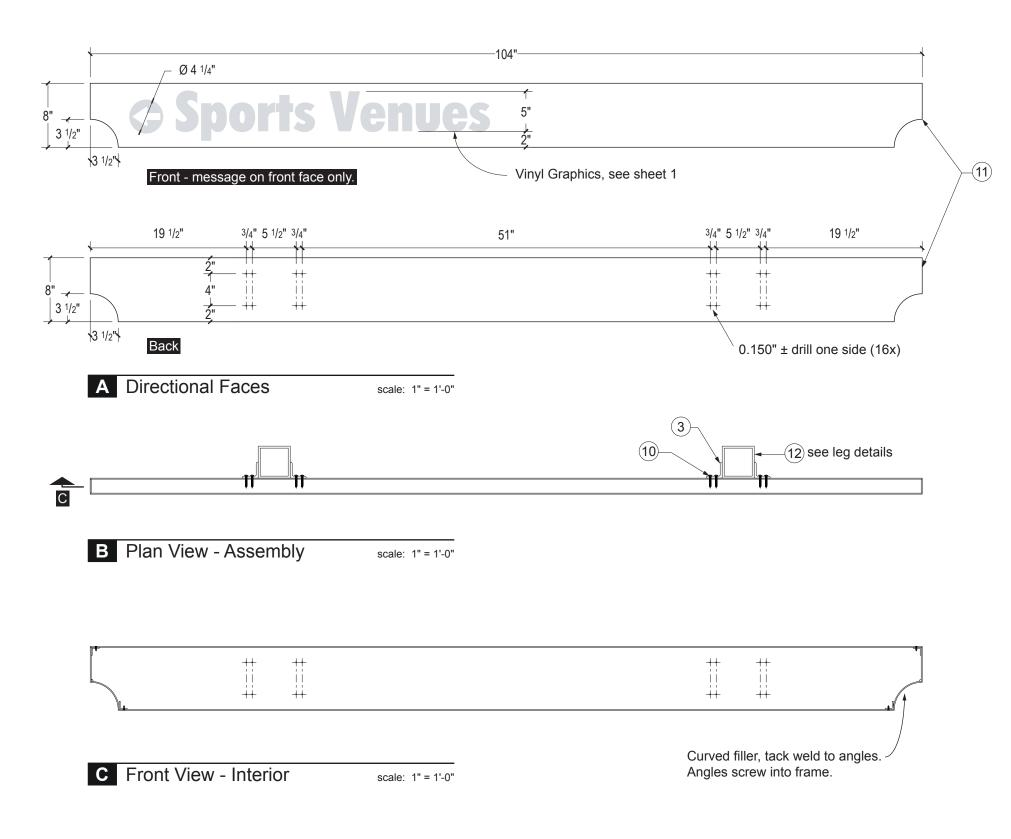
SIGNATURE

785.842.4892 F 785.842.2947

THIS DRAWING IS THE SOLE PROPERTY OF STAR SIGNS, L.L.C., AND IS INTENDED FOR CUSTOMER APPROVAL ONLY.

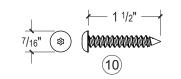


DO NOT SCALE DRAWING

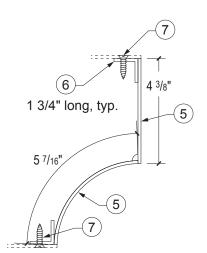


Tamper-Resistant Torx Rounded Head Screws for Sheet Metal, 18-8 Stainless Steel, #14 x 1-1/2".

95638A317



D Screw Detail



D End Filler Detail

scale: 3" = 1'-0"

Notes


- (1) .080" aluminum sheet.
- (2) 2x1x1/8" aluminum channel.
- (3) 2x2x1/4" x 1" long aluminum structural angle.
 - 2x2x1/8" aluminum rect. tube.
- (5) .063" aluminum sheet.
- (6) 1x1x1/8" aluminum angle.
- #8 x 3/4" 18-8 s.s. sheet metal screw.
- 3/8"-16 x 3" 18-8 s.s. button head hex drive screw. McM 92949A636.
- 3/8"-16 18-8 s.s. nylon insert flange locknut. McM 94238A103.
- #14 x 1 1/2" 18-8 s.s. Pin-in-Torx round head sheet metal screw. McM 95638A317.
- 2" x 8" x 1/8" rectangular aluminum tube. Radiused notches at bottom corners.
- 4x4x1/4" sq. aluminum tube.
- 8x8x3/16" sq. aluminum tube.
- (14) 2x4x1/8" rect. aluminum tube.
- (15) 1/4" aluminum plate.
- (16) 3/8"-16 18-8 s.s. button head Pin-in-Torx machine screw.
- 3/8"-16 nutsert or similar.

Paint all visible surfaces and hardware satin white.



/ww.starsignsllc.com

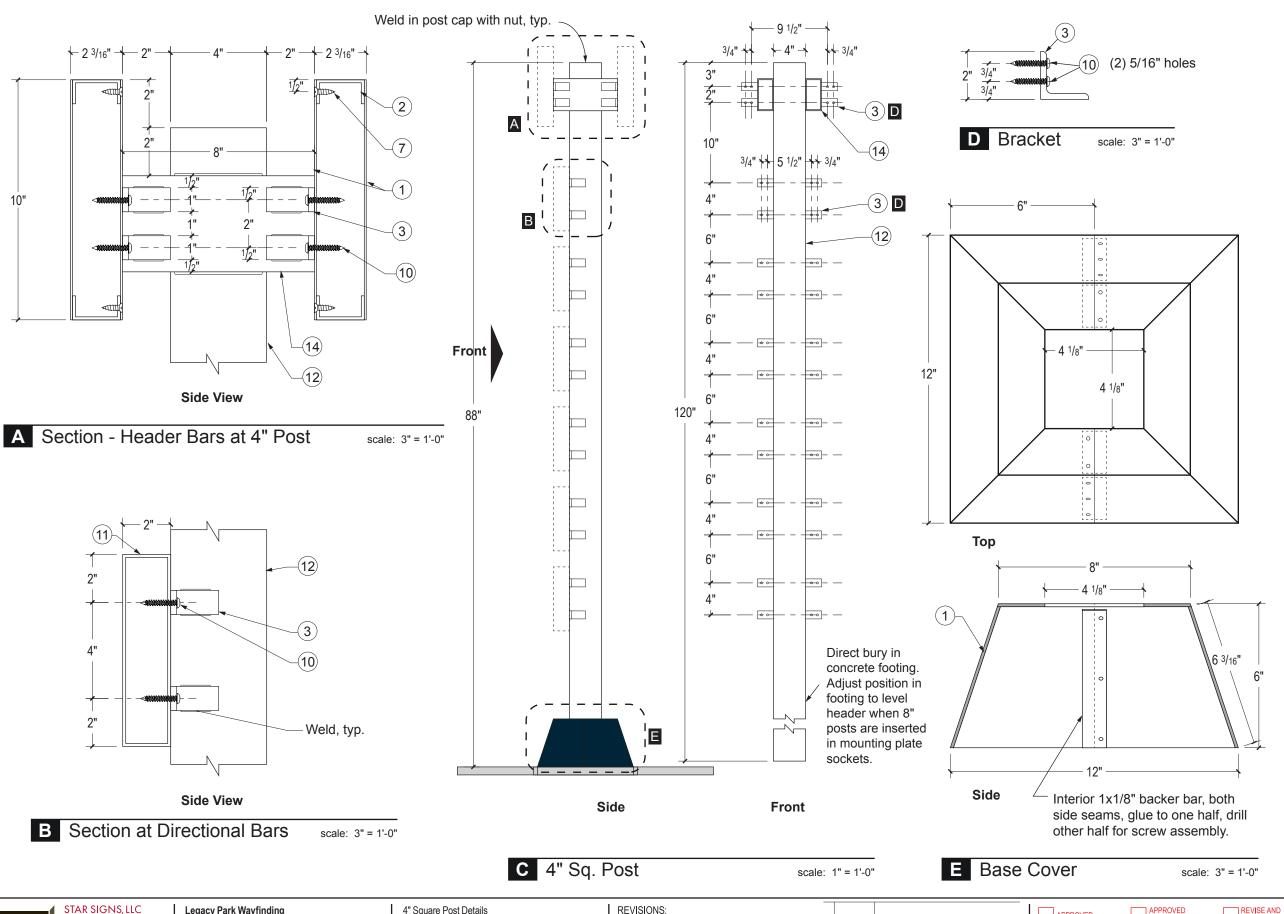






Art#

INTED: 2 / 9 / 2022



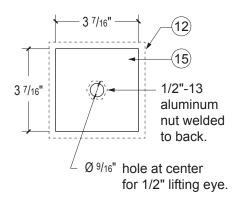
Notes

- (1) .080" aluminum sheet.
- (2) 2x1x1/8" aluminum channel.
- (3) 2x2x1/4" x 1" long aluminum
- 2x2x1/8" aluminum rect. tube.
- (5) .063" aluminum sheet.

structural angle.

- (6) 1x1x1/8" aluminum angle.
- (7) #8 x 3/4" 18-8 s.s. sheet metal screw.
- (8) 3/8"-16 x 3" 18-8 s.s. button head hex drive screw. McM 92949A636.
- 3/8"-16 18-8 s.s. nylon insert flange locknut. McM 94238A103.
- #14 x 1 1/2" 18-8 s.s. Pin-in-Torx round head sheet metal screw. McM 95638A317.
- 2" x 8" x 1/8" rectangular aluminum tube. Radiused notches at bottom corners.
- 4x4x1/4" sq. aluminum tube.
- 8x8x3/16" sq. aluminum tube.
- (14) 2x4x1/8" rect. aluminum tube.
- (15) 1/4" aluminum plate.
- (16) 3/8"-16 18-8 s.s. button head Pin-in-Torx machine screw.
- 3/8"-16 nutsert or similar.

Paint all visible surfaces and hardware satin white.



F Post Cap scale: 3" = 1'-0"


SO#

801 EAST NINTH STREET

www.starsignsllc.com

Legacy Park Wayfinding Lee's Summit. MO LAWRENCE, KANSAS 66044 785.842.4892 F 785.842.2947

4" Square Post Details Qty (2) per sign THIS DRAWING IS THE SOLE PROPERTY OF STAR SIGNS, L.L.C., AND IS INTENDED FOR CUSTOMER APPROVAL ONLY.

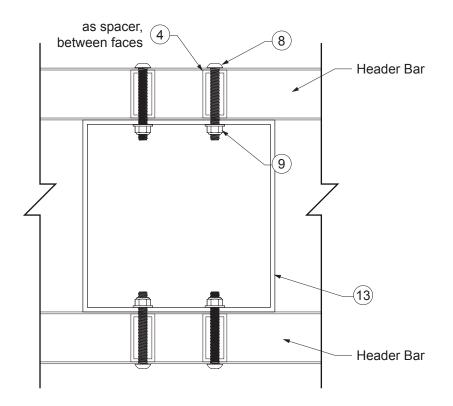






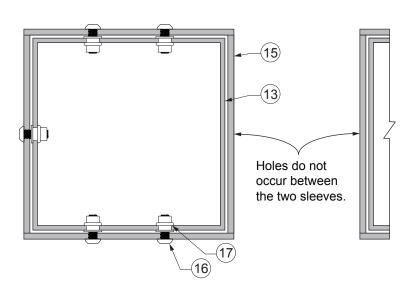
Art#

INTED: 2 / 9 / 20

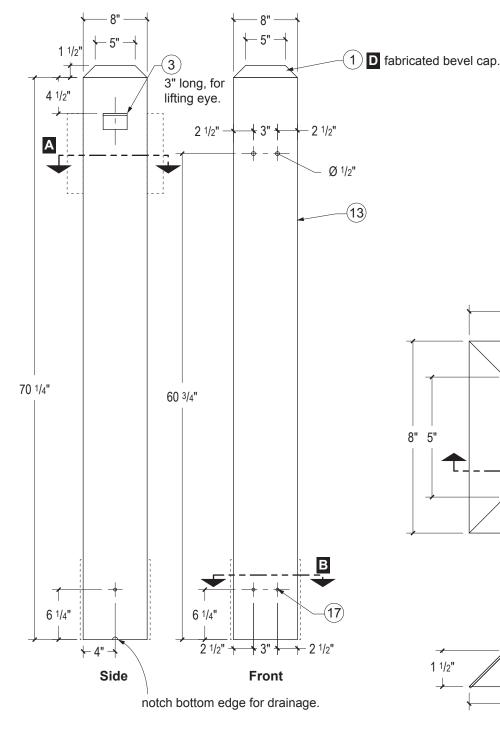


A Section at Header Bar

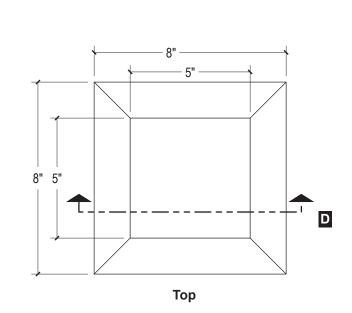
scale: 1" = 1'-0"

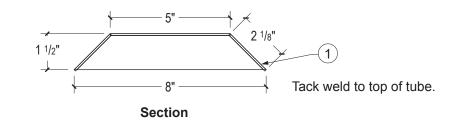


B Section at Mounting Plate scale: 1" = 1'-0"



C 8" Sq. Post scale: 1" = 1'-0"





D Bevel Cap scale: 1" = 1'-0"

Notes

- .080" aluminum sheet.
- (2) 2x1x1/8" aluminum channel.


structural angle.

- (3) 2x2x1/4" x 1" long aluminum
- 2x2x1/8" aluminum rect. tube.
- (5) .063" aluminum sheet.
- (6) 1x1x1/8" aluminum angle.
- #8 x 3/4" 18-8 s.s. sheet metal
- 3/8"-16 x 3" 18-8 s.s. button head hex drive screw. McM 92949A636.
- 3/8"-16 18-8 s.s. nylon insert flange locknut. McM 94238A103.
- #14 x 1 1/2" 18-8 s.s. Pin-in-Torx round head sheet metal screw. McM 95638A317.
- 2" x 8" x 1/8" rectangular aluminum tube. Radiused notches at bottom corners.
- 4x4x1/4" sq. aluminum tube.
- 8x8x3/16" sq. aluminum tube.
- (14) 2x4x1/8" rect. aluminum tube.
- (15) 1/4" aluminum plate.
- (16) 3/8"-16 18-8 s.s. button head Pin-in-Torx machine screw.
- 3/8"-16 nutsert or similar.

Paint all visible surfaces and hardware satin white.

785.842.4892 F 785.842.2947

www.starsignsllc.com

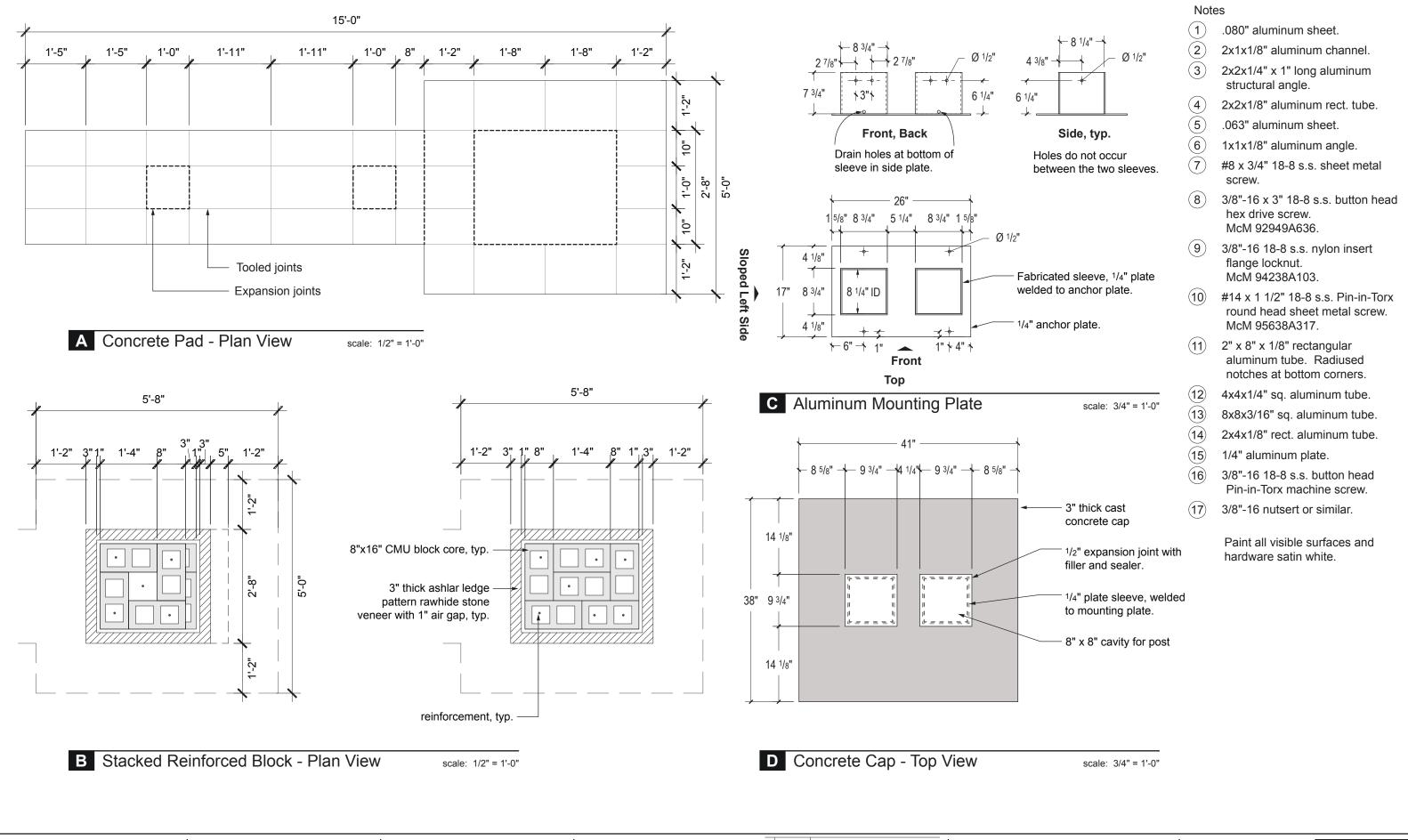


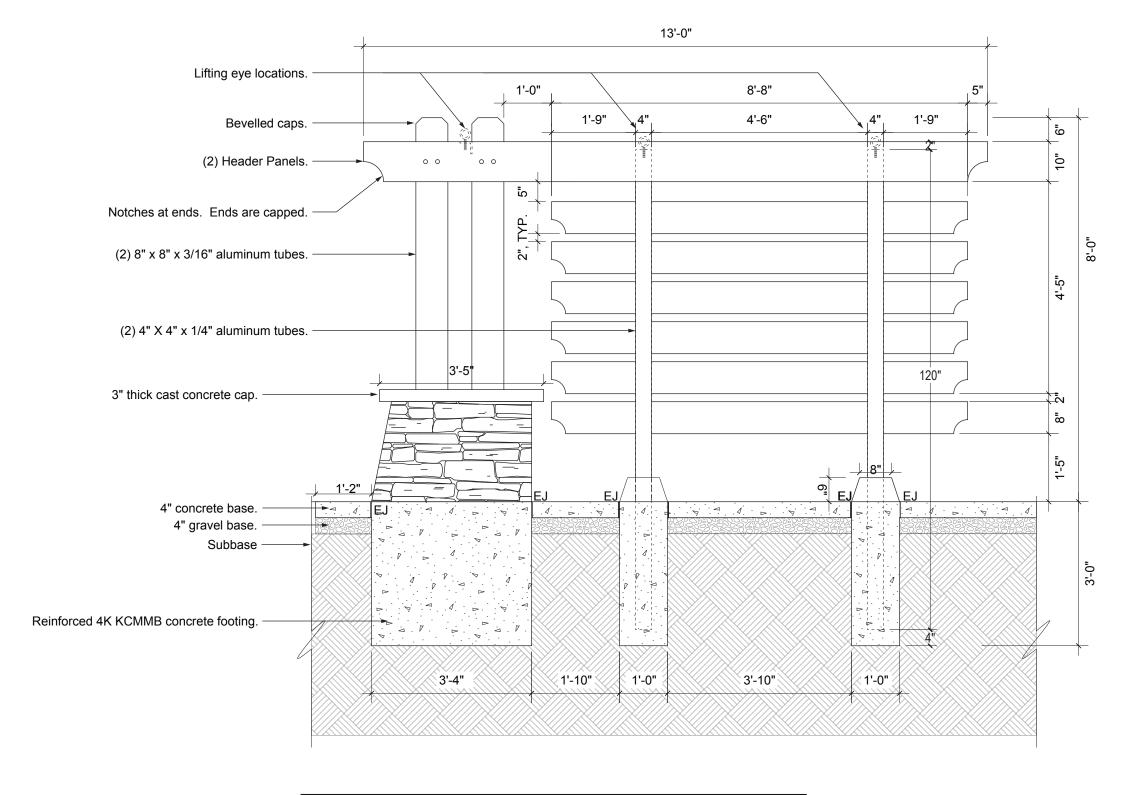


Art#

INTED: 2 / 9 / 2022

5






A Elevation - Back View scale: 1/2" = 1'-0"



Masonry Details

REVISIONS:

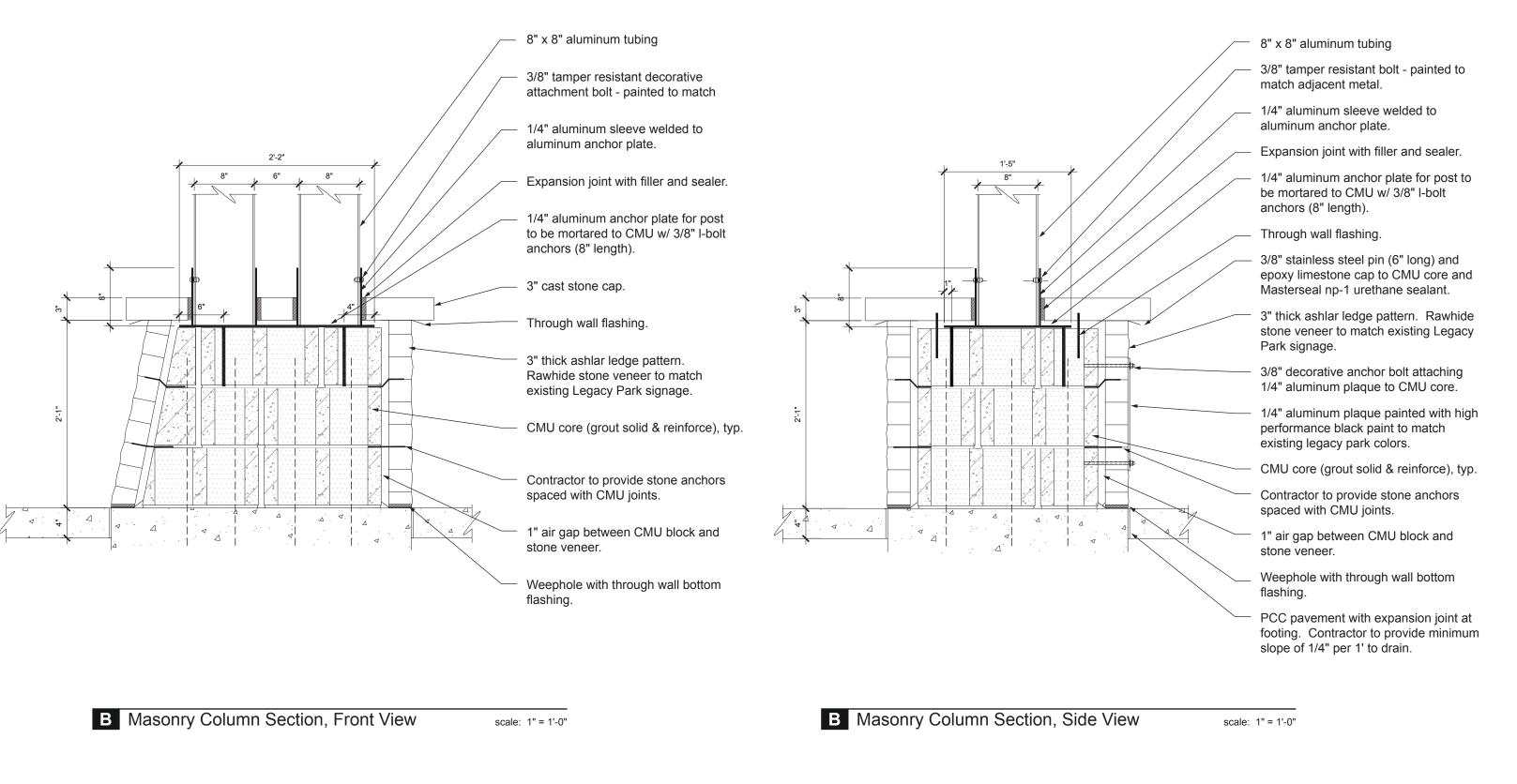


PM: MN Dwg: JH 10339 6435

SO#

Art#


PRINTED: 2 / 9 / 2022 FIRST PRINT: 11/8/2021



STAR SIGNS, LLC Legacy Park Wayfinding 801 EAST NINTH STREET LAWRENCE, KANSAS 66044 Lee's Summit, MO 785.842.4892 F 785.842.2947

ww.starsignsllc.com

Masonry Details THIS DRAWING IS THE SOLE PROPERTY OF STAR SIGNS, L.L.C., AND IS INTENDED FOR CUSTOMER APPROVAL ONLY.





6435

SO#

10339

Art#

INTED: 2 / 9 / 2022 FIRST PRINT: 11/8/2021 8