

Project: Lots 1 - 3, Main Forest

This memorandum is to serve as a guideline for the home construction on Lots 1–3, Main Forest

Existing Area Description

The proposed development is located within an area of Downtown Lee's Summit that is one block west of Douglas Street and three blocks south of Chipman Road and the adjacent area is all zoned RP-2, Planned Two Family Residential District. The area to the north and west is single family and duplex family homes that were constructed in the 1950's with an average home size around 1,050 sf and a lots size of approximately 15,000 sf. Many of the existing homes that were constructed in the 1950's can be described as a mid-century ranch style home. These homes are typically rectangular in shape and have a long linear presentation toward the street with a single stall parking garage on one end of the home. Within the development area there are a few homes there were constructed in the early 1900's and have a typical "American Foursquare" and "Bungalow" style designs, with home sizes being 1,500 sf and 1,000 sf respectively and the lots sizes are approximately 0.50 acres in size.



Existing Ranch Style Home





Existing Bungalow Style Home



Existing Bungalow with Front Porch





New Home, Hearne's Addition Lot 18 A



Existing Duplex





Development Plan Description

Lots 1 - 3

-These lots are going to be available for purchase by individual buyers to construct a new home. The home will be required to comply with the required items listed in the "House Characteristics' section of this memorandum.

House Characteristics

Minimum Floor Area 1,000 sf

Garage Minimum Single Stall (Detached or Attached to Residence)
Garage Location Lot 1 will not have a street facing overhead garage door

Lot 2 is under construction and is allowed to have a street facing garage

Lot 3 will have a side entry drive from NE Main Street

Front Porch Minimum width of 20% of Total House Width

House Style Two-Story or Single Story with Dormer (American Foursquare,

Bungalow, Craftsman

Driveway Width at ROW 16 Feet

House Style

The style of the home should include front porches that are facing the street right of way to promote pedestrian and neighborhood connectivity. This will include incorporating a walkway connection from the front of the home to the public sidewalk. The public sidewalk will not be constructed with the development, but the connection shall be provided for. The driveway width at the street should be limited to 16 feet to limit the amount of concrete mass on the site but the driveway width can expand behind the home to allow for a multi stall garage. The home shall be constructed in such a way that the entry to the home shall incorporate a minimum of two steps from the sidewalk grade to the front porch.

House Color and Material

The developer will have the authority to review and approve all home colors, materials and styles prior to building permit approval.

The front of the House siding shall consist of multiple types of house siding to vary the appearance. Examples would include but not limited to lap siding or shake shingle combinations with stone or brick. The front and two sides of the home shall provide trim around window and door elements to be painted in a color that is different than the main body color of the house.

Acceptable materials for exterior siding of homes

- -Wood Panel, Shingle
- -Stone or Brick Veneer
- -Real Brick or Stone
- -Fiber Cement Lap Siding, Panel or Shingle

Excluded materials for exterior siding of homes

- -Horizontal or Vertical Vinyl Siding
- -Horizontal or Vertical Metal Siding
- -Stucco





The following pictures are illustrations of home materials and the intended appearance of the homes. The side and rear elevations shall maintain the principal home siding material around the entire perimeter of the home. The detached or attached garage shall maintain the same siding primary / secondary materials as the main house.

Home colors shall not be

- -High Contrasting Color Palettes
- -Florescent

The following pages are taken from Sherwin Williams and will provide options for the home colors and schemes, the final houses are not limited to these specific color palettes, but these are to be considered the basis for judgement of the final home options. White is not shown on these pages but is allowed as a home color.











AMERICA'S HERITAGE

The America's Heritage Palette pays homage to key architectural styles throughout American history. Ranging from exuberant hues that adorned ornately appointed Victorians to the softer, restrained shades of Craftsman bungalows, our featured color combinations are based on authentic schemes from their respective eras. Each has endured the test of time and is sure to provide beauty and enjoyment for centuries to come.







historic color

AMERICA'S HERITAGE





BODY	TRIM	ACCENT	ACCENT 2
Renwick Rose Beige	Renwick Beige	Pewter Tankard	Polished Mahogany
SW 2804	SW 2805	SW 0023	SW 2838
Renwick Golden Oak	Downing Straw	Roycroft Vellum	Deepest Mauve
SW 2824	SW 2813	SW 2833	SW 0005
Downing Sand SW 2822	Rookwood Clay SW 2823	Rookwood Sash Green SW 2810	Rookwood Blue Green SW 2811



ועטם	INIM	ACCEIVI	ACCENT 2
Sheraton Sage SW 0014	Downing Sand SW 2822	Rookwood Antique Gold SW 2814	Fairfax Brown SW 2856
Eastlake Gold SW 0009	Classical White SW 2829	Curio Gray SW 0024	Downing Slate SW 2819
Pearl Gray SW 0052	Classic Light Buff SW 0050	Colonial Revival Stone SW 2827	Mulberry Silk SW 0001

Due to variations in the printing process, actual colors may vary from those shown in this brochure.



50 SE 30th Street Lee's Summit, MO 64082

P: (816) 623-9888 F: (816) 623-9849















BODY	TRIM	ACCENT	ACCENT 2
Downing Stone SW 2821	Sage Green Light SW 2851	Roycroft Bronze Green SW 2846	Classic Light Buff SW 0050
Rookwood Clay SW 2823	Pure White SW 7005	Downing Sand SW 2822	Teal Stencil SW 0018
Downing Straw SW 2813	Roycroft Vellum SW 2833	Roycroft Pewter SW 2848	Classic French Gray SW 0077



BODY	TRIM	ACCENT	ACCENT 2
Antique White SW 6119	Roycroft Suede SW 2842	Creamy SW 7012	Bunglehouse Blue SW 0048
Peace Yellow SW 2857	Rookwood Antique Gold SW 2814	Classical White SW 2829	Roycroft Bottle Green SW 2847
Roycroft Mist Gray SW 2844	Downing Stone SW 2821	Extra White SW 7006	Rookwood Dark Red SW 2801































NORTHERN SHORES AND SEAPORTS

From the lush forests of the Pacific Northwest to the misty harbors of Maine, cool weather and gentle waters create a perfect environment for relaxation and rejuvenation.

In the Northern Shores & Seaports Palette, you'll find softened shades of traditional colors found throughout nature. Slate blue, dusty red and subdued gray-green tones offer a calming serenity reflective of a vast, pristine landscape.





coastal color

NORTHERN SHORES AND SEAPORTS





BODY	TRIM	ACCENT
Restrained Gold	Believable Buff	Sierra Redwood
SW 6129	SW 6120	SW 7598
Butternut	Concord Buff	Olympic Range
SW 6389	SW 7684	SW 7750
Homburg Gray	White Duck	Butterscotch
SW 7622	SW 7010	SW 6377



BODY	TRIM	ACCENT
Carriage Door	Urban Putty	Sanderling
SW 7594	SW 7532	SW 7513
Creamy	Lanyard	Tanbark
SW 7012	SW 7680	SW 6061
Perfect Greige	Pure White	Naval
SW 6073	SW 7005	SW 6244
	The ahnue scheme is featured on the cover	









BODY	TRIM	ACCENT
Portabello	Modern Gray	Porpoise
SW 6102	SW 7632	SW 7047
Anew Gray	Extra White	Fireweed
SW 7030	SW 7006	SW 6328
Retreat	Creamy	Portico
SW 6207	SW 7012	SW 7548







BODY	TRIM	ACCENT	
Storm Cloud	Alabaster	Ramie	
SW 6249	SW 7008	SW 6156	
Svelte Sage	Lotus Pod	Leather Bound	
SW 6164	SW 7572	SW 6118	
Lanyard	Buff	Sea Serpent	
SW 7680	SW 7683	SW 7615	












Stone Lion SW 7507	Windfresh White SW 7628	Roycroft Copper Red SW 2839
.3// 7.3/07	300 7026	344 2039
Macadamia	Pure White	Caviar
SW 6142	SW 7005	SW 6990
Meadowlark	Dover White	Pier
SW 7522	SW 6385	SW 7545

BODY	TRIM	ACCENT
Downing Earth	Dover White	Spiced Cider
SW 2820	SW 6385	SW 7702
Accessible Beige	Tony Taupe	Foggy Day
SW 7036	SW 7038	SW 6235
Chatroom	Muslin	Beach House
SW 6171	SW 6133	SW 7518





Due to variations in the printing process, actual colors may vary from those shown in this brothule





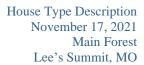




The following are example houses that could be constructed on the lots













50 SE 30th Street Lee's Summit, MO 64082

P: (816) 623-9888 F: (816) 623-9849








Detached Garage Option







Detached Garage Option







Attached Garage w/ Breezeway





Attached Garage w/ Breezeway



50 SE 30th Street Lee's Summit, MO 64082

P: (816) 623-9888 F: (816) 623-9849







Four-Sided Architecture